#### **Transaction Privilege Tax (TPT) Collections Report**

#### **July 2024**



This month's TPT Collection Report includes all collections through July (merchant collections through June 2024). Arizona Department of Revenue provides tax collection information.

Fiscal year-to-date (FYTD) TPT collection is 5.9% or \$2,227,956 above budget and 2.3% above the prior year. The TPT collection for the month of July 2024 is 1.4% lower compared to the prior year.

#### Fiscal YTD vs. Budget

I	Current Year Actual	Budget	% Increase/Decrease	
	2024 FYTD	2024 FYTD	over Budget	
	\$ 39,791,966	\$ 37,564,010	5.9%	

#### Fiscal YTD vs. Prior Fiscal YTD

Current Year Actual		Prior	Year Actual	% Increase/Decrease		
	2024 FYTD	20	23 FYTD	over Prior FYTD		
\$	39,791,966	\$	38,895,997	2.3%		

#### Month vs. Month Prior Year

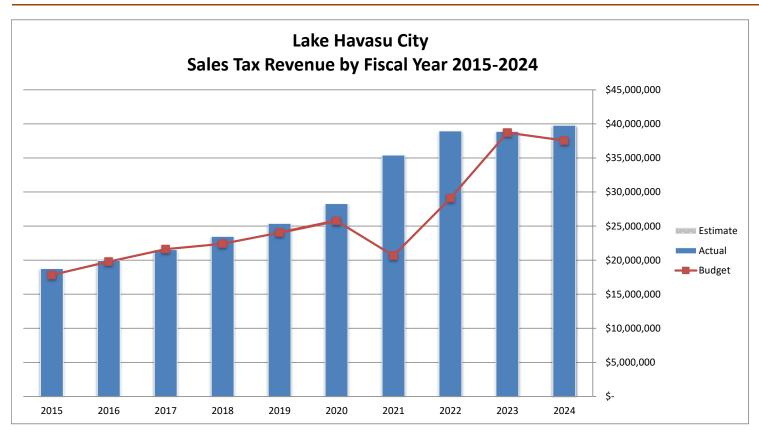
July 2024		July 2023	% Increase/Decrease over Prior Year	
\$	3,491,151	\$ 3,540,009	-1.4%	

In July, year-over-year TPT collections decreased overall. However, some business classes collected additional tax compared to the prior year. Communications and utilities increased by \$65,364, or 153.0%; rental and leasing increased by \$8,385, or 13.7%; and restaurant and bar increased by \$31,890, or 7.3%. On the other hand, construction decreased by \$98,884, or -28.4%, and retail by \$19,003, or -1.0%.

## **Transaction Privilege Tax (TPT) Collections Report**

#### **July 2024**

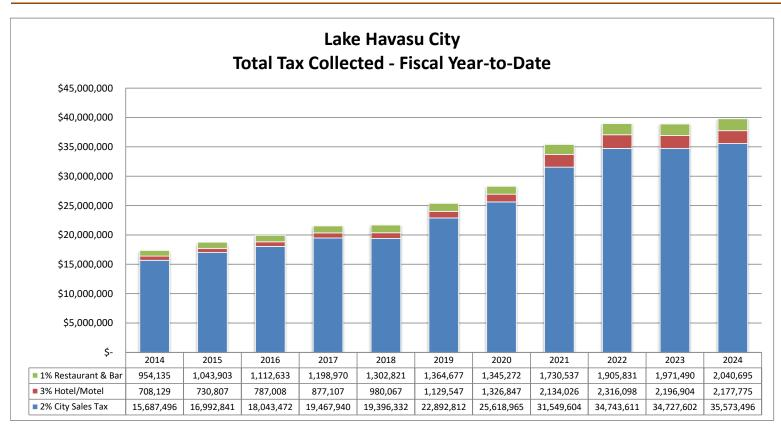




The high growth in FY21 is due to the influx of visitors from neighboring states with stricter COVID restrictions.

## **Transaction Privilege Tax (TPT) Collections Report**

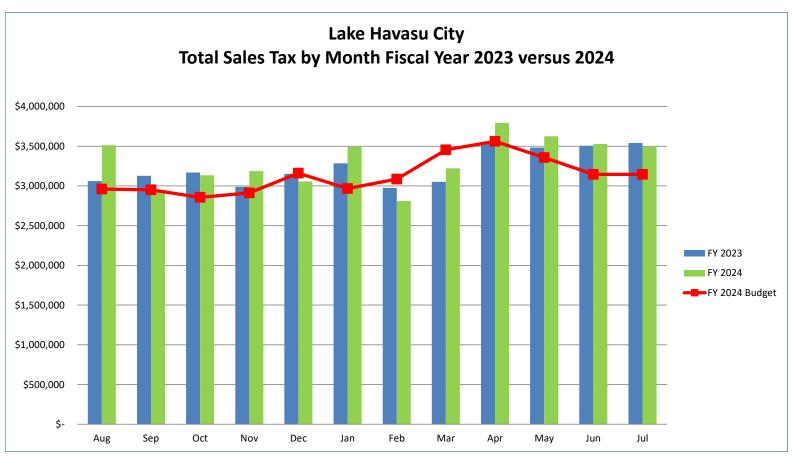




#### **Transaction Privilege Tax (TPT) Collections Report**

#### **July 2024**

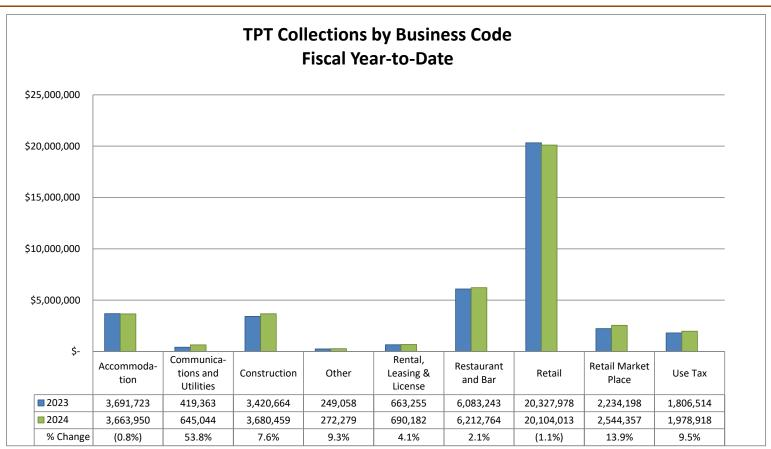




August 2022 (FY23) includes a \$273,900 taxpayer refund from prior years. February 2024 (FY24) includes a \$261,160 taxpayer refund from prior years.

## **Transaction Privilege Tax (TPT) Collections Report**





### **Transaction Privilege Tax (TPT) Collections Report**

#### **July 2024**



#### **Retail Sales**

Retail sales are the most significant component of the City's overall TPT collections. In July, retail sales tax collections decreased by \$19,003 or -1.0% from the previous year. Year-to-date retail sales are flat at 0.4%.

#### Month vs. Month Prior Year

Month	FY 2024	FY 2023	% Increase/Decrease over Prior Year
July	\$ 1,858,968	\$ 1,877,971	-1.0%

#### **Fiscal YTD vs. Prior Fiscal YTD**

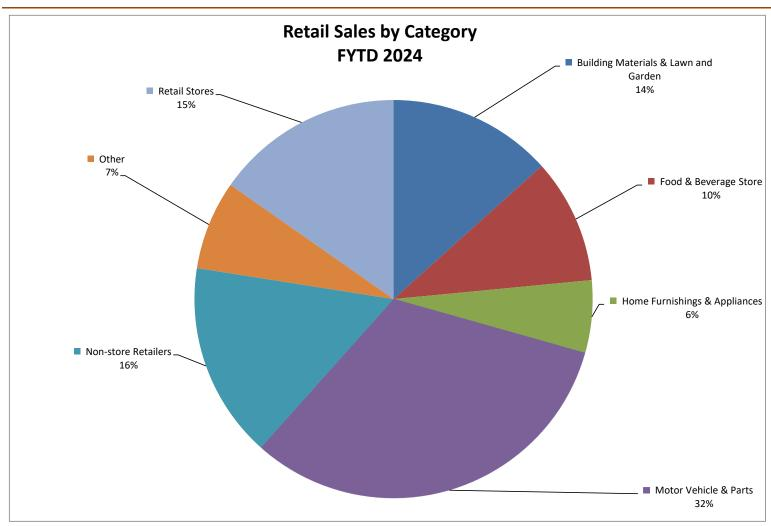
2024 FYTD		2023 FYTD	% Increase/Decrease over Prior FYTD		
\$ 22,64	18,370 \$	22,562,176	0.4%		

#### **Month vs. Month Prior Year Retail Sales Categories**

Retail Trade Categories	July 2024	July 2023	Change %
Building Materials & Lawn and Garden	\$ 224,969	\$ 244,781	-8.1%
Food & Beverage Store	\$ 160,614	\$ 151,579	6.0%
Home Furnishings & Appliances	\$ 87,197	\$ 96,804	-9.9%
Motor Vehicle & Parts	\$ 523,027	\$ 576,978	-9.4%
Non-Store Retailers	\$ 275,731	\$ 257,248	7.2%
Other	\$ 341,295	\$ 301,775	13.1%
Retail Stores	\$ 246,135	\$ 248,806	-1.1%
Total	\$ 1,858,968	\$ 1,877,971	-1.0%

# **Transaction Privilege Tax (TPT) Collections Report**





## **Transaction Privilege Tax (TPT) Collections Report**

#### **July 2024**

# WATER 1978

#### **Accommodations and Restaurant & Bar**

Lake Havasu City collects a tax on accommodations (3%) and restaurant & bar sales (1%). The revenues generated support tourism and economic development. The Partnership of Economic Development (PED) receives \$500,000 annually, and the Convention & Visitor's Bureau (Go Lake Havasu) receives \$1.6 million annually.

#### Month vs. Month Prior Year

Тах Туре	July 2024	July 2023	% Increase/Decrease over Prior Year
1% Restaurant & Bar	\$ 185,910	\$ 175,016	6.2%
3% Hotel/Motel	\$ 243,169	\$ 259,799	-6.4%
2% City Sales Tax	\$ 3,062,072	\$ 3,105,194	-1.4%

#### **Fiscal YTD vs. Prior Fiscal YTD**

Тах Туре	2024 FYTD	2023 FYTD		% Increase/Decrease over Prior Year
1 % Restaurant & Bar	\$ 2,040,695	\$	1,971,490	3.5%
3% Hotel/Motel	\$ 2,177,775	\$	2,196,904	-0.9%
2% City Sales Tax	\$ 35,573,496	\$	34,727,602	2.4%

# **Transaction Privilege Tax (TPT) Collections Report**



